

# SERIES WE33 | 3-WAY TRI-CLAMP STAINLESS STEEL BALL VALVE

#### **FEATURES/BENEFITS**

- Capable of being configured to fit any application
- · Limit switches can be mounted to manual valves for remote monitoring
- · Cavity filled valve for sanitary applications
- Weatherproof or explosion-proof electric actuators
- Double acting or spring return anodized aluminum pneumatic actuators
- Full port design reduces the pressure drop across the valve



- · Gas or liquid flow control
- · Ideal for quick bubble tight shut-off
- · Mixing or diverting liquids and gases



#### **DESCRIPTION**

The SERIES WE33 incorporates a full port 3-way tri-clamp SS ball valve for great flow rates with minimal pressure drop. The valve features a blowout-proof stem for added safety, reinforced PTFE seats and seals for longer life, and a 316 SS (ASTM CF8M) ball for better performance. Actuators are direct mounted creating a compact assembly for tight spaces. Limit switches are able to be mounted directly to the valves allowing for remote position indication. The Series WE33 can be configured with either an electric or pneumatic actuator. Electric actuators are available in weatherproof or explosion-proof, a variety of supply voltages and two-position or modulating control. Two-position actuators use the supply voltage to drive the valve open or close, while the modulating actuator accepts a 4 to 20 mA input for valve positioning. Actuators feature thermal overload protection and permanently lubricated gear train. The pneumatic double acting actuator uses an air supply to drive the valve open and closed. The actuator has two supply ports, with one driving the valve open and the other driving the valve closed. Spring return pneumatic actuators use the air supply to open the valve, and internally loaded springs return the valve to the closed position. Also available is the SN solenoid valve to electrically switch the air supply pressure between the air supply ports for opening and closing the valve. Actuators are constructed of anodized and epoxy coated aluminum for years of corrosion free service.











## **VALVE SPECIFICATIONS**

Service	Compatible liquids and gases.
Body	3-piece.
Line Sizes	1/2 to 2".
End Connections	Tri-clamp ends.
Pressure Limits	20" Hg to 1000 psi (-0.7 to 69 bar) up to 250°F.
Wetted Materials	Body and ball: 316 SS (CF8M); Stem: 316 SS; Seat: RTFE/PTFE; Seal, washer and packing: PTFE.
Temperature Limits	-20 to 392°F (-29 to 200°C).
Other Materials	O-ring: Fluoroelastomer; Handle: 304 SS; Washer: 301 SS; Stem nut, locking device, gland ring: 304 SS; Handle
	sleeve: PVC.

## PNEUMATIC ACTUATOR ("DA" & "SR" SERIES) SPECIFICATIONS

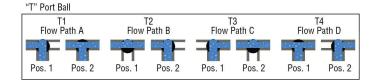
Туре	DA series is double acting and SR series is spring return (rack and pinion).
Normal Supply Pressure	DA: 40 to 115 psi (2.7 to 7.9 bar); SR: 80 psi (5.5 bar).
Maximum Supply Pressure	120 psi (8.6 bar).
Air Connections	DA01: 1/8" female NPT; DA02 to DA04: 1/4" female NPT; SR03 to SR07: 1/4" female NPT.
Housing Material	Anodized aluminum body and epoxy coated aluminum end caps.
Temperature Limits	-40 to 176°F (-40 to 80°C).
Accessory Mounting	NAMUR standard.

## **ELECTRIC ACTUATOR ("TD" & "MD" SERIES) SPECIFICATIONS**

Power Requirements	110 VAC, 220 VAC, 24 VAC or 24 VDC (MD models not available in 24 VDC).
Power Consumption	See instruction manual.
Cycle Time (per 90°)	TD01: 4 s; MD01: 10 s; TD02 and MD02: 20 s; TD03 and MD03: 30 s.
Duty Rating	85%.
Enclosure Rating	NEMA 4X (IP67).
Housing Material	Powder coated aluminum.
Temperature Limits	-22 to 140°F (-30 to 60°C).
Electrical Connection	1/2" female NPT.
Modulating Input	4 to 20 mA.
Standard Features	Manual override, position indicator, and TD models come with two limit switches.

## **ELECTRIC ACTUATOR ("TI" & "MI" SERIES) SPECIFICATIONS**

•	
Power Requirements	110 VAC, 220 VAC, 24 VAC or 24 VDC.
Power Consumption	See instruction manual.
Cycle Time (per 90°)	See instruction manual.
Duty Rating	See instruction manual.
Enclosure Rating	NEMA 7, designed to meet hazardous locations: Class I, Group C & D; Class II, Group E, F & G; Division I & II.
Housing Material	Powder coated aluminum.
Temperature Limits	-40 to 140°F (-40 to 60°C).
Electrical Connection	1/2" female NPT.
Modulating Input	4 to 20 mA.
Standard Features	Position indicator and two limit switches.



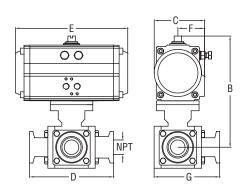








### W/ PNEUMATIC ACTUATOR

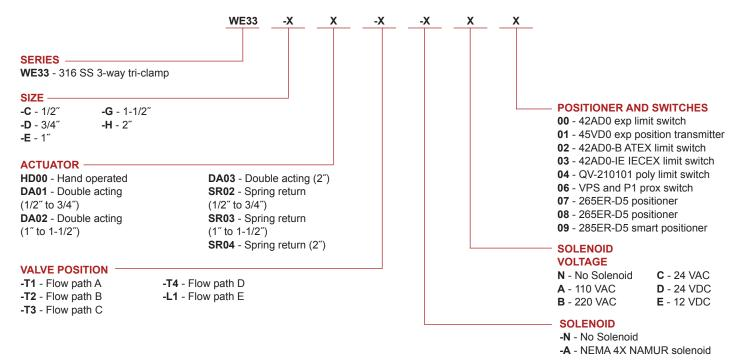


DOU	DOUBLE ACTING PNEUMATIC ACTUATOR					
NPT	1/2"	3/4"	1″	1-1/2"	2″	
В	4-7/8"	5″	6″	6-1/2"	7-1/2"	
	125 mm	128 mm	151 mm	164 mm	190 mm	
С	2-3/8"	2-3/8"	2-3/4"	2-3/4"	3-1/4"	
	61 mm	61 mm	71 mm	71 mm	82 mm	
D	4-5/8"	5″	6″	6-7/8"	7-1/2"	
	118 mm	127 mm	152 mm	175 mm	190 mm	
E	4-5/8"	4-5/8"	5-3/4"	5-3/4"	6-5/8"	
	116 mm	116 mm	145 mm	145 mm	169 mm	
F	1-1/2"	1-1/2"	1-5/8"	1-5/8"	1-3/4"	
	37 mm	37 mm	41 mm	41 mm	46 mm	

SPRING RETURN PNEUMATIC ACTUATOR					
NPT	1/2″	3/4"	1″	1-1/2"	2″
В	5-3/8"	5-1/2"	6-5/8"	7-1/8"	8-1/8"
	137 mm	140 mm	167 mm	180 mm	208 mm
С	2-3/4"	2-3/4"	3-1/4"	3-1/4"	3-3/4"
	71 mm			82 mm	94 mm
D	4-5/8"	5″	6″	6-7/8"	7-1/2"
	118 mm	127 mm	152 mm	175 mm	190 mm
E	5-3/4"	5-3/4"	6-5/8"	6-5/8"	7-7/8"
	145 mm	145 mm	169 mm	169 mm	201 mm
F	1-5/8"	1-5/8"	1-3/4"	1-3/4"	2"
	41 mm	41 mm	46 mm	46 mm	52 mm

### **HOW TO ORDER – HAND OPERATED & PNEUMATIC ACTUATOR**

Use the **bold** characters from the chart below to construct a product code.



### **ACCESSORIES**

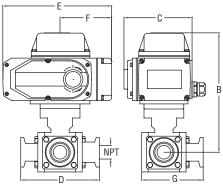
Model	Description
R2-2120	Air regulator
AFR4	Air filter regulator 0 to 120 psi
VB-01	Volume booster





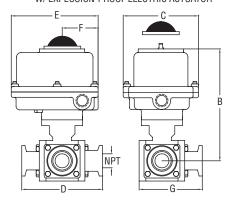


# W/ ELECTRIC ACTUATOR



ELEC	ELECTRIC ACTUATOR					
NPT	1/2"	3/4"	1″	1-1/2"	2″	
В	6-3/4"	6-7/8"	8-3/4"	9-1/4"	9-5/8"	
	170 mm	174 mm	221 mm	234 mm	244 mm	
С	5-1/4"	5-1/4"	9-3/8"	9-3/8"	9-3/8"	
	133 mm	133 mm		239 mm	239 mm	
D	4-5/8"	5″	6″	6-7/8"	7-1/2"	
	118 mm	127 mm	152 mm	175 mm	190 mm	
E	6-1/8"	6-1/8"	8-1/2"	8-1/2"	8-1/2"	
	154 mm	154 mm	217 mm	217 mm	217 mm	
F	2-3/4"	2-5/8"	5″	5″	5″	
	68 mm	68 mm	126 mm	126 mm	126 mm	

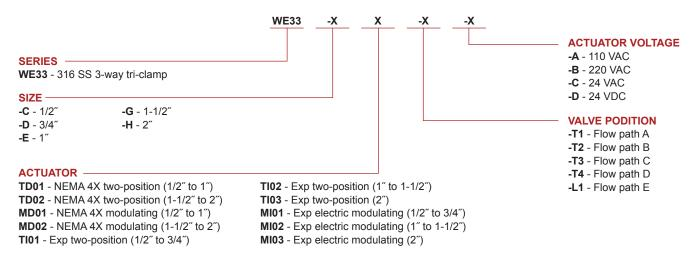
#### W/ EXPLOSION-PROOF ELECTRIC ACTUATOR



EXPLOSION-PROOF ELECTRIC ACTUATOR					
NPT	1/2"	3/4"	1″	1-1/2"	2"
В	7″	7-1/8"	7-1/2"	8″	8-1/2"
	177 mm	181 mm	192 mm	205 mm	215 mm
С	4-1/2"	4-1/2"	4-1/2"	4-1/2"	4-1/2"
			113 mm	113 mm	113 mm
D	4-5/8"	5″	6″	6-7/8"	7-1/2"
	118 mm	127 mm	152 mm	175 mm	190 mm
Е	6-1/4"	6-1/4"	6-1/4"	6-1/4"	6-1/4"
	160 mm				
F	3″	3″	3″	3″	3"
	77 mm				

### **HOW TO ORDER – HAND OPERATED & PNEUMATIC ACTUATOR**

Use the **bold** characters from the chart below to construct a product code.



Important Notice: Dwyer Instruments, Inc. reserves the right to make changes to or discontinue any product or service identified in this publication without notice. Dwyer advises its customers to obtain the latest version of the relevant information to verify, before placing any orders, that the information being relied upon is current.

